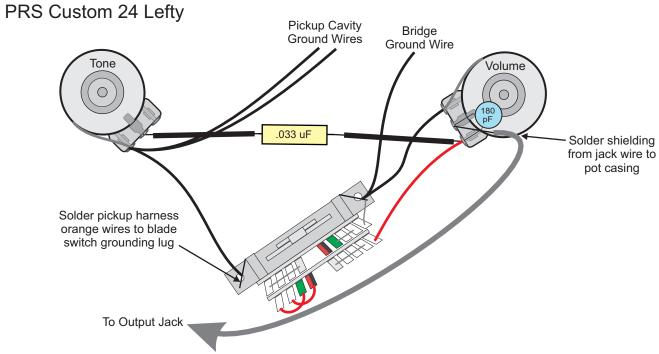

Model:




Note: Pickup shape is just for reference.
All pickups using this diagram
shall be oriented in this manner.

Bass (Neck) Pickup

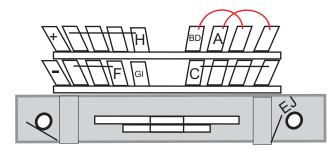


Treble (Bridge) Pickup

Bridge location



5-way Pickup Selector Switch:



Bass Pickup Wires Treble Pickup Wires

 A - Green
 F - Green

 B - Red
 G - Red

 C - White
 H - White

 D - Black
 I - Black

 E - Orange
 J - Orange

Operating Instructions

5-way blade pickup switch:

Position 1 (down) - Treble Pickup

Position 2 - Treble Humbucking Pickup and Bass Single Coil

Position 3 - Treble and Bass Humbucking Pickups

Position 4 - Treble Single Coil and Bass Single Coil

Position 5 (up) - Bass Pickup

